Yellowstone Fall

National Park Service U.S. Department of the Interior



Welcome to your Yellowstone adventure.

Yellowstone is a special place, very different from your home. Like any grand adventure, your Yellowstone journey will take you to impressive new locations and introduce you to new experiences. That means there are different risks here than you may have faced before. **You are responsible for your own safety**.

We need your help to preserve the wildlife, natural features, and cultural treasures that bring so many visitors to Yellowstone. **Park rules protect you and also protect the park**. Follow the park rules for a safe and enjoyable visit. Please be a positive part of the Yellowstone experience. More guidance is described inside and online at www.nps.gov/yell/ planyourvisit/rules.htm

NPS Second Century

On August 25, 2016, we honored the creation of the National Park Service and its mission. This centennial year was filled with special activities and programs to connect visitors with the colorful history and spectacular features of Yellowstone. We invite you to become part of the next generation of park supporters and advocates as we begin our next century of service to America's national parks—engaging communities through recreation, conservation, and historic preservation programs.

Road Safety

Traffic-related accidents are the most common cause of injury and death in the park.

- Drive cautiously. The park speed limit is 45 mph (73 kph), except where posted slower.
- Watch out for wildlife on or near roadways.
- Use pullouts. If you need to stop for any reason, use a road pullout and let faster traffic pass.
- Keep the road clear at all times; even when you are watching wildlife.
- Stopping a vehicle, standing, or walking in the road is dangerous to everyone—drivers, pedestrians, and animals.

Thermal Area Safety

- Stay on boardwalks and designated trails. The ground is unstable in hydrothermal areas.
- Do not push or shove other people.
- Water in geysers and hot springs can severely burn you. Keep hands out.
- Keep litter out of the pools. Do not throw any objects into hydrothermal features.



Wildlife Safety

- Animals in Yellowstone are wild and dangerous.
- Bison, bears, and elk have injured and killed visitors. For your own safety, keep back and give them space to be wild.
- Stay 100 yards (91 m) away from bears and wolves.
- Stay 25 yards (23 m) away from all other animals. If the animal moves closer, you must back away.
- Store food securely.
- Do not feed any animals, even birds and squirrels.



Unmanned aircraft prohibited.

Launching, landing, or operating unmanned aircraft (drones) on lands and waters administered by the National Park Service is prohibited. Check at a visitor center or ranger station for further information.



Yellowstone Live! Get real-time road status for Yellowstone National Park at http://go.nps.gov/yellroads

Bear Country Safety

- Carry bear spray and know how to use it.
- Hike in groups of three or more people.
- Make noise to avoid surprise encounters.
- Never run from a bear, they have an instinct to chase.
- Stay on designated trails.
- Avoid carcasses and hiking at night.

Please Use Good Sense and Good Manners

Traveling can be very stressful and it is easy to get overwhelmed. Please remember to **pack your patience** and show courtesy to others.

- Be prepared for potential delays or a change in plans. Allow time for road congestion and crowds at popular destinations.
- Keep children close.
- Observe safe distances and settings for selfies.
- Stay behind fencing, guard rails, and ledges.

More Inside

- 2 Rules and safety
- 4 Activities
- **5** Hiking and bear safety
- 6 Campgrounds
- 7 Services
- 8 Ranger-Led
 - Ranger-Leo Programs
- 11 Visitor Centers, kids programs
- 12 Partners
- 14 Passes and planning
- 15 Grand Teton NP
- **16** Road information

Dial 911 Emergency

Information line	307-344-7381
ТТҮ	307-344-2386
Road updates	307-344-2117
Park Entrance Radi	o 1610 AM

Hedical services • Yellowstone is on 911 emergency service, including ambulances. Medical services are available year round at Mammoth Clinic (307-344-7965), except some holidays. Services are also offered at Lake Clinic (307-242-7241) and at Old Faithful Clinic (307-545-7325) during the summer visitor season.

Lost and found • Call 307-344-5387 to report or retrieve items lost in lodging facilities. To report or retrieve items lost in other parts of the park, call 307-344-2109.

All hazards NOAA weather radio • If you have a weather radio receiver, tune to 162.425 MHz (Mammoth area) or 162.450 MHz (Lake area) to receive hazardous weather alerts. You can also check for updates posted at www.crh.noaa.gov/riw/nwr/

These activities are prohibited

The following activities are not allowed in Yellowstone. They are dangerous or destructive and carry legal penalties, including fines.

- Willfully remaining near or approaching wildlife, including nesting birds, within any distance that disturbs or displaces the animal.
- Traveling off boardwalks or designated trails in hydrothermal areas.
- Throwing anything into hydrothermal features.
- Swimming in hot springs.
- · Removing or possessing natural or cultural resources (such as wildflowers, antlers, rocks, and arrowheads).
- · Leaving detachable side mirrors attached when not pulling trailers.
- Traveling off-road by vehicle or bicycle.
- Camping outside of designated campsites.
- Spotlighting wildlife (viewing with lights).
- Imitating elk calls or using buglers. Imitating wolf howls.
- Using electronic equipment capable of tracking wildlife.

This is only a partial list of regulations. For more information, consult 36 CFR and the Superintendent's Compendium posted online at www.nps.gov/yell/parkmgmt/ lawsandpolicies.htm



Smoking is prohibited. Smoking is not allowed in geyser basins or on trails. You may not smoke in buildings or within 25 feet of building entrances.

Cigarette butts quickly accumulate in areas where smoking is allowed. Please help us keep the park free of litter.

Any commercial activity in the park requires a permit.

· Commercial filming, regardless of equipment, and photography with props or models, require permits.

In-park Reservations

Yellowstone National Park Lodges-Xanterra As one of Yellowstone's official concession companies, Xanterra offers lodging, camping, dining, and a variety of tours and activities. In summer, visitors can enjoy photo safaris, partial or full-day tours, horseback and stagecoach rides, and boating and fishing adventures. In winter, there are partial or full-day tours by heated snowcoach, skiing, and snowshoe adventures. Reservations and information are available at park hotels and at: 307-344-7311 Toll free: 866-439-7375 TDD: 307-344-5395

www.YellowstoneNationalParkLodges.com Reserve_YNP@Xanterra.com

P.O. Box 165, Yellowstone WY 82190

& Accessibility

A printed guide for visitors who use wheelchairs is available at all visitor centers and on the park website. To arrange for an ASL interpreter for NPS ranger-led programs, call 307-344-2251 at least three weeks in advance.

Qualified service animals are welcome throughout the park and in all park facilities. However, they must be leashed and under your control at all times. A permit is required for a service animal to enter the backcountry due to potential wildlife conflict and safety issues.

Cell phone service

Cell phone service is limited in the park and surrounding areas. Cell service may be accessible in some developed areas and at the North and West Entrances. Cell tower locations are identified on the park map (back cover). Check with your provider to confirm coverage areas. As a courtesy to others, please silence your mobile device while enjoying Yellowstone's natural features.

Park Tip Line • To report a ((•II))) crime or criminal activity please call 307-344-2132. Leave as much detail as you can. Remain anonymous, or leave a name and number.

Wi-Fi

Wi-Fi is available to visitors at the Mammoth Hotel lounge, the Old Faithful Snow Lodge, Lake Lodge cafeteria, and the Canyon and Grant Lodges for a fee. Connectivity is very limited and may not be available at all times.

The Horace M. Albright Visitor Center in Mammoth Hot Springs has free wi-fi.



Pets

Control your pet. Pets are not allowed on trails or boardwalks, in the backcountry, or in hydrothermal basins. Where allowed, pets must be leashed and remain within 100 feet (30.5 m) of a road or parking area. Do not leave a pet unattended, tied to an object, or without adequate food, water, shade, ventilation, or other basic needs. Owners must bag and dispose of pet waste. We recommend that someone in your group remain with your pet to personally ensure their wellbeing.

Firearms

Know your responsibilities. Firearms are allowed in national


parks pursuant to state and federal regulation. They are prohibited in facilities

where signs are posted, such as visitor centers, government offices, and some concession operations. Discharge of firearms is prohibited. Possession and use of weapons, such as air guns, bows and arrows, spears and slingshots, is also prohibited. Details are available at www. nps.gov/yell/parkmgmt/lawsandpolicies.htm

Health concerns

- Toxic gases may exist at dangerous levels in some hydrothermal areas. If you feel sick, leave immediately.
- Much of the park is above 7,500 feet (2,275 m). Allow yourself time to acclimate.
- Drink plenty of liquids to avoid dehydration.
- Be aware of your physical limitations and don't overexert. Strenuous activities are not recommended for visitors with heart, lung, or other health conditions.

Keep your distance



- Federal regulations require you to stay at least 100 yards (91m) away from bears and wolves, and at least 25 yards (23 m) away from all other wild animals, such as bison, elk, bighorn sheep, deer, moose, and coyotes.
- If an animal moves closer to you, you must move to maintain the appropriate distance.
- Do not surround, crowd, or disrupt an animal's path of movement.
- If other visitors put you or wildlife in danger, leave the scene and notify a park ranger.



Safe roadside viewing

- Watch from pullouts if you see wildlife while driving.
- **Do not stop your vehicle in the road** or block the safe and free flow of traffic along any portion of the roadway.
- Be certain that **all four tires are off the road** when pulling over.
- Stay inside your vehicle if wildlife are nearby.
- Keep arms, cameras, and children inside while the vehicle is moving.
- Keep all doors closed while the vehicle is in motion.
- Do not stand in the roadway or block any portion of the road with tripods, chairs, or other objects.

Translations Available

歡迎光臨・欢迎光临・Vítejte・ Willkommen・Benvenuti・ようこそ・

환영합니다•Добро пожаловать• Bienvenue • Bienvenido

Park information is available in ten additional languages at entrance stations and visitor centers, or visit the park website at http://go.nps.gov/translate-ynp



Scan this QR code with a free app for your smartphone

The term QR code is a registered trademark

to link directly to foreign language translations.

of Denso Wave, Inc.

Keep your food secure

Do not feed any wildlife, including small mammals and birds. Consuming human food is unhealthy and encourages aggressive behavior that may require animals to be destroyed.



All food, trash, and scented items must be kept bear-proof at all times. Tents, truck beds, and picnic tables are not secure. In some areas, ravens have learned how to unzip packs and scatter the contents.

None of these items, even if clean and empty, may be left unattended at any time:

- Water and beverage containers
- Cooking or eating utensils
- Stoves and grills
- Coolers and ice chests
- Garbage—bagged or not
- Food, including condiments, even if in containers
- Cosmetics and toiletries
- Pet food and bowls
- Pails, buckets, and wash basins

Stay on boardwalks



Stay on designated trails and boardwalks. Ground in hydrothermal areas is fragile and thin, and there is scalding water just below. Visitors have fallen through and died here. Keep your children close at hand.

You may be safer on designated trails and boardwalks, however wildlife can still approach you. On trails, boardwalks, and sidewalks, maintain the minimum distance from animals at all times. This might require you to turn back the way you came, or find a safe detour.

Safe selfies



- Be aware of your surroundings.
- Stay behind fences and guard rails.
- Do not turn your back on wild animals.
- Keep children close to you at all times.

Fishing season



General fishing season opens May 28 and closes November 6, 2016. Fishing regulations in Yellowstone protect the unique values of the park ecosystem and conserve native fish species. Fishing permits are required in Yellowstone, state-issued fishing permits are not valid within the park. Anglers 16 years or older need a permit in the park. Younger children can fish for free under certain conditions.

Anglers are responsible for knowing how to tell the difference between species. Native fish must be released unharmed back into the water immediately. These include:

- Arctic grayling
- cutthroat trout
- mountain whitefish

Special tackle restrictions are also in effect for park waters:

- Hooks must be barbless.
- Tackle and lures must be non-toxic. Leaded split-shot sinkers, soft lead-weighted ribbon, and other toxic tackle are not allowed.
- Bait is not allowed. Organic bait (worms, minnows, etc.) and inorganic bait (rubber worms, scented attractant, etc.) are both prohibited.

Permits are available as facilities open. Inquire at ranger stations, visitor centers, or general stores, and at select locations outside the park. Regulations are posted at www.nps.gov/yell/planyourvisit/fishing.htm

Bicycle safely



Bicycling is permitted on established public roads, parking areas, and designated routes. Bicycles are subject to the same traffic rules as automobiles and are prohibited on backcountry trails and boardwalks.

Regulations require that cyclists ride single file and we strongly recommend wearing a helmet and high visibility clothing. Park roads are narrow and winding with few shoulders. During April, May, and June, high snowbanks may make travel more dangerous. Road elevations range from 5,300 to 8,860 feet (1,615 to 2,700 meters), and services and facilities are relatively far apart. Be wary of over-exertion.

Some gravel roads are open to both bicycle and automotive traffic. Find information on routes and safety on the park website or pick up the *Bicycling in Yellowstone* brochure at a visitor center or ranger station.

Backcountry camping

Overnight backcountry camping is allowed in designated sites and requires a permit. Permits can be obtained up to two days before the start of your trip at any backcountry office. Permits are free prior to Memorial Day. From Memorial Day through September 10, a per-person, per-night fee applies.

- Backpackers and boaters: \$3 per-person pernight (group maximum \$15 per night).
- Groups with stock animals: \$5 per-person per-night.

Detailed information on backcountry permit fees and making advanced reservations is available online at

www.nps.gov/yell/planyourvisit/ backcountryhiking.htm

These activities require a permit

- Fishing
- Boating or use of float tubes
- Overnight backcountry camping
- Travel with a service animal in the backcountry
- Stock entry into the park requires Coggins testing.



Backcountry Offices are located at:

- Albright Visitor Center
- Tower Ranger Station
- Canyon Visitor Education Center
- Bridge Bay Marina/Ranger Station
- Grant Village Visitor Center
- South Entrance
- Bechler Ranger Station
- Old Faithful Ranger Station
- West Yellowstone Visitor Information Center



Motorized boating is allowed on most of Yellowstone Lake and on Lewis Lake. Only non-motorized boating is allowed on most other lakes. Only one river is open to non-motorized boating, the Lewis River channel between Lewis and Shoshone lakes. Permits are required for all boats and float tubes. Boaters must have a Coast Guard-approved wearable flotation device for each person.

All boat permits (motorized, non-motorized, and float tubes) can be purchased at the South Entrance, Grant Village Backcountry Office, and Bridge Bay Ranger Station.

Float tube permits are available for anglers at Mammoth, Canyon, and Old Faithful backcountry offices, Northeast Entrance, and Bechler Ranger Station.

All boats will be inspected by NPS rangers for Aquatic Invasive Species (AIS) when obtaining



STOP AQUATIC HITCHHIKERS!

Prevent the transport of nuisance species. Clean all recreational equipment. www.ProtectYourWaters.net

a permit. As a precaution, any type of watercraft suspected of harboring AIS will be subject to a non-chemical decontamination treatment.

Transporting water, or any aquatic plants and animals into park waters is illegal. **Aquatic Invasive Species** are nonnative plants and animals that can cause irreversible harm to the park ecosystem. New Zealand mudsnails, whirling disease, and lake trout have resulted in loss of native fish and closure of some areas. Watercraft users and anglers are asked to inspect all items that may come in contact with park waters, ensuring that they are clean and dry. If you witness a violation, call 307-344-7381 or contact a ranger.

Park waters are swift and cold

- Swimming in park rivers is not recommended. Currents can be strong and fast.
- Swimming in hot springs is prohibited.
- There is no lifeguard on duty at the Firehole Canyon Drive swimming area. Cliff jumping is prohibited and parking is limited.

Boating

Be prepared for bear encounters



Be aware, be prepared

Hiking in bear country has inherent risks. You are likely to be safer if you stay on roads and official trails but **your safety cannot be guaranteed**.

You are most likely to encounter bears at park roadsides. If you see a bear while driving, do not stop and do not block any portion of the road. Regardless of what other people do, keep moving to the next paved pullout and park safely. If the bear is within 100 yards, watch and take photographs from inside your car.

A bear doesn't care if you are the Superintendent.



Carry bear spray and know how to use it.

To avoid attracting bears, store all food, trash, scented items, coolers, and cooking tools in a bear-resistant container or your vehicle. Tents, truck beds, unattended packs, and picnic tables are not safe from bears.

Learn more about bears, safe bear viewing, and how to properly use bear spray at **Experiencing Wildlife in Yellowstone**, a free ranger program presented at visitor centers throughout the park. Check pages 8–10 for times and locations.

Bear Spray Recycling

Bear spray cannot be taken on airplanes and should not be thrown in the trash. However, canisters can be recycled at park hotels, stores, visitor centers, backcountry offices, and ranger stations, as well as area camping stores, and the Bozeman airport.

Bear Spray Rental— Canyon



Bear Aware LLC rents bear spray from May 21 to September 18. The rental kiosk is located at the north end of the Canyon Visitor Education Center plaza.

Rentals can be returned at the kiosk or at gas stations at Mammoth, Tower, Fishing Bridge, Grant, and Old Faithful.

Rentals include holster and belt, hiking safety information, and instructions on proper use of bear spray. Cost is \$9.25 per day or \$28.00 per week (3–7 days). Prices do not include tax. For more information visit **www.bearaware.com**.

Hiking in bear habitat

- **BE ALERT** watch for bears, fresh tracks, or scat.
- MAKE NOISE in areas with limited visibility.
- CARRY BEAR SPRAY and know how to use it.
- HIKE WITH THREE or more people.
- DO NOT RUN

Bears have an instinct to chase.

Bear encounters

Check at local visitor centers or ranger stations for recent bear activity before hiking, and respect all bear management closure areas.

- If you encounter a bear *(most common)*—**slowly back away.**
- If the bear charges at you *(rare)*—**stand your ground and use bear spray.**
- If a bear charges and makes contact with you *(very rare)* fall onto your stomach and "play dead."
- If a bear stalks you, then attacks *(extremely rare)*—fight back.
- If a bear attacks you in your tent *(extremely rare)*—fight back.

Charged by a bear



Bear spray is sold at gift shops, outdoor stores, service stations, and bookstores inside the park, as well as in many stores in the surrounding communities.

If a bear charges at you:

- Remove the safety clip.
- · Aim slightly downward and adjust for crosswind.
- Begin spraying when the charging bear is 30–60 feet (10–20 m) away.
- Spray at the charging bear so that the bear must pass through a cloud of spray.

If the bear continues to charge: • Spray into the bear's face.

Once discharged, it is difficult to tell how much spray remains in the canister. Follow manufacturer's recommendations for canister replacement.

For more information about your safety in bear country visit http://go.nps.gov/bearsafe.

Camping makes memories for a lifetime

First-come, first-served

Campsites are first-come, first-served at the NPS-operated campgrounds: Mammoth, Norris, Indian Creek, Lewis Lake, Pebble Creek, Slough Creek, and Tower Fall. Arrive early to obtain a site, campgrounds fill quickly.

Reservable sites

Sites at **Canyon**, **Bridge Bay**, **Madison**, **Grant Village**, and **Fishing Bridge RV Park** can be reserved through Yellowstone National Park Lodges by calling 307-344-7311. Fishing Bridge is closed to tents and tent trailers. Only hard-sided camping units are allowed. Hookups include water, sewer, and 50 amp electrical service. There are no picnic tables or fire grates.

Overflow camping

There are no overflow camping areas available in Yellowstone. No camping or overnight vehicle parking is allowed in pullouts, parking areas, picnic grounds, or any place other than a designated campground. Additional camping may be available in neighboring communities.

Check-in and check-out

Registration desks at reservable campgrounds are open 7 AM to 10 PM during peak season, and 8 AM to 9 PM during early and late season. Check-out time is 11 AM.

Length of stay

Camping is limited to 14 days from July 1 through Labor Day (first Monday in September) and 30 days the rest of the year. There is no limit at Fishing Bridge.

Discounts

Holders of Senior and Access passes receive a 50 percent discount on camping fees, except at Fishing Bridge, where no discounts apply.

Know your vehicle, tent, and tow sizes

To reserve a site, you will be asked for the length and width of your tent, RV, or the combined length of your vehicle and anything you are towing. For non-reservable sites, use the total combined length of your vehicle and trailer to determine which campground can best accommodate your rig.

Quiet hours

From 10 PM to 6 AM, no loud audio devices or other noise disturbances are allowed.



All of your food, cooking utensils, and garbage must be kept secure unless in immediate use.

Group camping

Group camping (tents only) is available at Madison, Grant, and Bridge Bay for organized groups with a designated leader. Fees range from \$110 to \$335 (plus tax and utilities) per night, depending on group size. Advance reservations are required.

Food storage boxes

Food storage boxes are available at all of the campsites at Indian Creek, Pebble Creek, Slough Creek, Tower Fall, Norris, and Lewis Lake campgrounds. Many campsites in other campgrounds are also equipped with bearproof storage boxes.

Campfires are allowed only in designated grills in park campgrounds, picnic areas, and some backcountry campsites. Fires must be extinguished before leaving them unattended.



Key to campground features

- Δ Sites you can reserve
- Ω Rate does not include tax or utility pass-through
- **‡** Site with full hook ups
- A Accessible sites available
- F Flush toilets
- V Vault toilets
- S/L Pay showers/laundry onsite
- 2S Two showers included each night
- DS Dump station
- G Generators okay 8 AM to 8 PM

In order of opening	Dates*	Rate	Sites	Elev (ft)	Features	RV sites
Mammoth	All year	\$20	85	6,200	A, F, G	Most are pull-through
Madison $\Delta \Omega$	4/29–10/16	\$23.50	278	6,800	A, F, DS, G	Call for availability and reservations
Fishing Bridge RV $\Delta \Omega \ddagger$	5/6–9/18	\$47.75	346	7,800	F, S/L, 2S, DS, G	Call for availability and reservations
Norris	5/20-9/26	\$20	>100	7,500	A, F, G	2 sites are 50 ft (signed), 5 sites are 30 ft
Tower Fall	5/27–9/26	\$15	31	6,600	V	All sites are 30 ft or less. Has hairpin curve
Bridge Bay $\Delta \Omega$	5/20-9/5	\$23.50	432	7,800	A, F, DS, G	Call for availability and reservations
Canyon $\Delta \Omega$	5/27–9/11	\$28	273	7,900	A, F, S/L, 2S, DS, G	Call for availability and reservations
Indian Creek	6/10–9/12	\$15	70	7,300	A, V	10 sites are 35 ft, 35 sites are 30 ft
Pebble Creek	6/15–9/26	\$15	27	6,900	V	Some long pull-throughs
Slough Creek	6/15-10/7	\$15	23	6,250	V	14 sites at 30 ft-walk first to assess sites
Lewis Lake	6/15–11/6	\$15	85	7,800	V	All sites are 25 ft or less
Grant Village $\Delta \Omega$	6/19–9/18	\$28	430	7,800	A, F, S/L, 2S, DS, G	Call for availability and reservations

*Campgrounds open at 8 AM of first date listed and close for the season at 11 AM of last date listed.

	Canyon Village	Fishing Bridge	Grant & West Thumb	Lake & Bridge Bay	Mammoth Hot Springs	Norris	Old Faithful	Tower & Roosevelt	West Entrance & Madison
Visitor information bookstores, books, videos, maps, gifts, edu- cational items	Village Visitor Education Center 4/15–5/27: 9 AM–5 PM (Limited services through 4/30) 5/28–9/5 8 AM–8 PM 9/6–9/30 8 AM–6 PM 10/1–11/6 9 AM–5 PM has water bottle filling station	Visitor Center 5/27–9/30 8 ам–7 рм 10/1–10/10 9 ам–5 рм	Visitor Center (Grant) 5/27–9/30 8 AM–7 PM Information Station (West Thumb) 5/27–9/30 9 AM–5 PM Both sites 10/1–10/10 9 AM–5 PM	-Эпаус-Бау	Albright Visitor Center Through 5/27 9 AM-5 PM 5/28-9/30 8 AM-7 PM 10/1 through winter 9 AM-5 PM has water bottle filling station	Norris Geyser Basin Museum 5/21–9/30 9 AM–6 PM 10/1–10/10 9 AM–5 PM Museum of the National Park Ranger 5/28–9/25 9 AM–5 PM	Visitor Education Center 4/15–5/27 9 AM–6 PM 5/28–9/30 8 AM–8 PM 10/1–11/6 9 AM–5 PM has water bottle filling station		West Yellowstone Visitor Information Center: NPS Desk 4/15–5/27: 8 AM–4 PM 5/28–9/5: 8 AM–4 PM 9/6–11/6: 8 AM–4 PM Madison Information Station 5/27–9/30: 9 AM–6 PM 10/1–10/11: 9 AM–5 PM
Medical clinic				5/13–9/24 307-242-7241	Year-round, except weekends and some holidays. 307-344-7965		5/13–10/2 307-545-7325		
Service stations snacks, drinks, ice. All have credit card service at pumps 24 hrs/day	Gas: 4/22–10/23 Repairs: 5/27–9/5 Wrecker: 4/29–10/16 LP gas available 406-848-7548	Gas: 5/6–9/18 Repairs: 5/27–9/5 Wrecker: 5/27–9/5 LP Gas available 406-848-7548	Gas (Grant): 5/27–9/25 Repairs: 5/27–9/5 Wrecker 5/27–9/5 LP Gas available 406-848-7548		5/6–10/3 LP gas available 406-848-7548		Lower: 4/29–10/9 Upper:5/20–9/12 Repairs: 5/27–9/5 Wrecker: 4/29–10/9 LP gas available 406-848-7548	6/3–9/5 LP gas available 406-848-7548	
General stores groceries, ice cream, restaurant, souvenirs, apparel	5/13–9/25 has water bottle filling station	5/6–10/2 has water bottle filling station	Grant 5/27–9/18 also has footwear, outdoor supplies	Lake 5/20–9/21	Year-round no restaurant lunch available late fall to early spring has water bottle filling station		Lower: 5/20–9/21 Upper: 4/29–10/16 have water bottle filling stations	Tower 5/27–9/18 has water bottle filling station	
Specialty/Mini stores recreation gear, snacks, fast food souvenirs	Yellowstone Adventures 4/15–11/6 Camping and outdoor gear, footwear, fishing supplies		Grant 5/13–9/18	Bridge Bay 5/20–9/4 Camping and outdoor gear, fishing supplies				Roosevelt 6/10–9/4	
Gift shops	Canyon Lodge 5/28–9/25		Grant Village 5/27–10/2	Lake Hotel 5/14–10/9 Lake Lodge 6/10–9/25	Mammoth Hot Springs Hotel 4/29–10/10		Old Faithful Inn 5/6–10/9 OF Snow Lodge 4/15–11/6 Old Faithful Lodge 5/20–10/5	Roosevelt Lodge 6/10–9/5	
Hotel	Canyon Lodge 6/3–9/25		Grant Village 5/27–10/2	Lake Hotel 5/14–10/9 has water bottle filling station	Mammoth Hot Springs Hotel 4/29–10/10		Old Faithful Inn 5/6–10/9 Old Faithful Snow Lodge 4/29–10/16		
Cabins	Canyon Lodge 6/3–9/25			Lake Hotel 5/14–10/9 Lake Lodge 6/10–10/2	Mammoth Hot Springs Hotel 4/29–10/10		OF Snow Lodge 4/29–10/16 Old Faithful Lodge 5/20–10/5	Roosevelt Lodge 6/10–9/5	
Restaurants	Canyon Lodge 6/3–9/25		Grant Village 5/27–10/2 Lake House at Grant 5/27–9/25	Lake Hotel 5/14–10/9	Mammoth Hot Springs Hotel 4/29–10/10		Old Faithful Inn 5/6–10/9 Old Faithful Snow Lodge 4/29–10/16	Roosevelt Lodge 6/10–9/5	
Cafeteria \Bigg 🛛	Canyon Lodge 5/28–9/18			Lake Lodge 6/10–9/25			Old Faithful Lodge 5/20–10/4		
Snacks light meals, fast food	Picnic Shop 5/28–9/17			Lake Hotel Deli 5/14–10/9	Terrace Grill 4/29–10/16		Old Faithful Inn, Bear Paw Deli: 5/6–10/8 Old Faithful Snow Lodge, Geyser		
			program schedu .nps.gov/YELL f				Grill 4/15–11/6 Old Faithful Lodge Bake Shop 5/20–10/5		
Showers 🙀	Canyon Campground 5/27–9/11	RV park 5/6–9/18	Grant Campground 6/19–9/18		Mammoth Hotel 4/29–10/10		Old Faithful Inn 5/6–10/9	Roosevelt Lodge 6/10–9/5	
Laundry 菌	Canyon Campground 5/27–9/11	RV park 5/6–9/18	Grant Campground 6/19–9/18	Lake Lodge 6/10–9/25			Snow Lodge 4/29–10/16		
Marina, boat tours, trail rides	Trail Rides 6/22–9/4			Bridge Bay Dock rental 5/20–9/11 Scenic Cruiser Boat Tours 6/13–9/11				Trail & Stagecoach Rides 6/3–9/4 Cookout 6/4–9/10	
Wi-Fi (1) connectivity is limited. May not be available at all times.	Canyon Lodge: \$		Grant Lodge: \$ Lake Lodge Cafeteria: \$		Albright Visitor Center: Free Mammoth Hotel Iounge: \$		OF Snow Lodge:\$		

Canyon Village

						_	
Ranger-Led Program Description	Sun	Mon	Tues	Wed	Thurs	Fri	Sat
Hayden Valley Views (September 6–September 24)	9 ам	9 ам	9 ам	9 ам	9 ам	9 ам	9 ам
Hike through a variety of wild habitats, including the Yellowstone River,	9/11–	9/12–	9/6-9/20	9/7–9/21	9/8–9/22	9/9–9/23	9/10-
Upper Falls, Clear Lake, meadows, forests, and a Hayden Valley vista. Meet at	9/11-	9/12-	9/6-9/20	9/7-9/21	9/8-9/22	9/9-9/23	9/10-
Uncle Tom's Parking Lot on the South Rim Drive (road to Artist Point) for	5/10	5,15					5/21
this moderate walk of approximately 3 miles. 3 hours.							
Experiencing Wildlife in Yellowstone (September 6-September 30)	10 ам	10 АМ	10 ам	10 ам	10 ам	10 ам	10 ам
Whether you plan to hike, camp, or just enjoy amazing wildlife from the	3 рм	3 рм	3 рм	3 рм	3 рм	3 рм	3 рм
road, this workshop is for you. Learn where to look for animals and how to	9/11-	9/12-	9/6-9/27	9/7–9/28	9/8-9/29	9/9–9/30	9/10-
safely enjoy your wildlife watching experience. Meet in front of the Canyon	9/25	9/26					9/24
Visitor Education Center. 🛃 Accessible. 15 minutes.							
Canyon Talks at Artist Point (September 6–September 30)	2 PM	2 PM	2 PM	2 PM	2 PM	2 PM	2 PM
Enjoy the Lower Falls, Yellowstone River, and the spectacular colors of the	2:30 рм	2:30 рм	2:30 рм	2:30 рм	2:30 рм	2:30 рм	2:30 рм
canyon, while learning about the area's natural and human history. Meet on	9/13-	9/14-	9/8-9/29	9/9–9/30	9/10-	9/11-	9/12-
the lower platform at Artist Point on the South Rim Drive for this short	9/27	9/28			9/24	9/25	9/26
talk. 🛃 Accessible. 20 minutes.							
Walking the Edge(September 6–September 30)	З рм	3 рм	3 рм	3 рм	3 рм	3 рм	3 рм
Enjoy learning about the ecology, geology, and history of the canyon while	9/11-	9/12-	9/6-9/27	9/7–9/28	9/8-9/29	9/9–9/30	9/10-
walking along the South Rim Trail. Enjoy stunning views of the Yellowstone	9/25	9/26	5/0 5/2/	5/1 5/20			9/24
River, the Upper and Lower Falls, and the gorgeous colors of the canyon walls.							
Meet at Uncle Tom's Parking Lot on the South Rim Drive (road to Artist							
Point) for this easy walk of approximately 1 mile. 1½ hours.							
Fall Evening Program (September 6–September 24)	7 рм	7 рм	7 рм	7 рм	7 рм	7 рм	7 рм
Each night's presentation will highlight a different aspect of Yellowstone's	9/11–	9/12–	9/6-9/20	9/7–9/21	9/8–9/22	9/9–9/23	9/10-
natural or cultural wonders. Meet in the Canyon Visitor Education Center	9/11-	9/12-	5/0-5/20	5/1-5/21	5/0-5/22	2216-616	9/24
Auditorium. 🛃 Accessible. 45 minutes.							

Fishing Bridge and Lake Village

				· · · · · · · · · · · · · · · · · · ·			
Ranger-Led Program Description	Sun	Mon	Tues	Wed	Thurs	Fri	Sat
Lake Scenic Cruise* (September 4–September 11) Join a National Park Service ranger on a narrated boat tour on the ethereal water of Yellowstone Lake. Departs from Bridge Bay Marina. *Fee and	9:15 ам 10:45 ам 1:15 рм	9:15 ам 10:45 ам 1:15 рм	9:15 ам 10:45 ам 1:15 рм	9:15 ам 10:45 ам 1:15 рм			
<i>reservations required in advance</i> . Call 307-344-7311 or reserve in person at the marina. Accessible. 1 hour	9/4, 9/11	9/5	9/6	9/7	9/8	9/9	9/10
Experiencing Wildlife in Yellowstone (September 6–September 30) Whether you plan to hike, camp, or just enjoy amazing wildlife from the road,	10:30 ам 2 рм	10:30 ам 2 рм	10:30 ам 2 рм	10:30 ам 2 рм	10:30 ам 2 рм	10:30 ам 2 рм	10:30 ам 2 рм
this workshop is for you. Learn where to look for animals and how to safely enjoy your wildlife watching experience. Meet at the Fishing Bridge Visitor Information Center. Accessible. 20 minutes .	9/11– 9/25	9/12– 9/26	9/6–9/27	9/7–9/28	9/8– 9/29	9/9–9/30	9/10– 9/24
Mud Volcano Ramble (September 6–September 30)	10 ам	10 ам	10 ам	10 ам	10 ам	10 ам	10 ам
<i>"The greatest marvel we have yet met with,</i> " declared early explorers. View colorful, vociferous, and intriguing mudpots and hot springs, and find out what they reveal about Yellowstone's explosive past and future. Moderately strenuous. Meet at the Mud Volcano parking area . 1½ hours.	9/11– 9/25	9/12– 9/26	9/6–9/27	9/7–9/28	9/8– 9/29	9/9–9/30	9/10– 9/24
100 Years in the Making (September 6–September 30)	З рм	З рм	3 рм	З рм	3 рм	З рм	3 рм
 Explore various aspects of the rich heritage and history of the National Park Service. Meet at the Fishing Bridge Visitor Information Center. Accessible. 30 minutes. 	9/11– 9/25	9/12– 9/26	9/6–9/27	9/7–9/28	9/8– 9/29	9/9–9/30	9/10– 9/24
Featured Creature(September 6–September 30)	4 рм	4 рм	4 рм	4 рм	4 рм	4 рм	4 рм
Unveil the story of one of Yellowstone's enthralling and diverse wild animals. Meet at the Fishing Bridge Visitor Information Center . Accessible. 30 minutes .	9/11– 9/25	9/12– 9/26	9/6–9/27	9/7–9/28	9/8– 9/29	9/9–9/30	9/10– 9/24
Storm Point Saunter (September 6–September 30)	4 рм	4 рм	4 рм	4 рм	4 рм	4 рм	4 PM
Wander along the ever-changing lakeshore and through diverse landscapes; including a lush meadow dotted with wildflowers. Meet at Storm Point trailhead , 3 miles east of Fishing Bridge. Easy 2.3 miles . 2 ½ hours.	9/11– 9/25	9/12– 9/26	9/6–9/27	9/7–9/28	9/8– 9/29	9/9–9/30	9/10– 9/24
Fishing Bridge Evening Program (September 6–September 17)	9 рм	9 рм	9 рм	9 рм	9 рм	9 рм	9 рм
Each night's presentation will highlight a different aspect of Yellowstone's natural or cultural wonders. Inquire locally for the night's subject. Meet at Fishing Bridge Visitor Information Center amphitheater . <i>Dress warmly and bring a flashlight</i> . Accessible. 45 minutes .	9/11	9/12	9/6–9/13	9/7–9/14	9/8–9/15	9/9–9/16	9/10– 9/17

Grant Village and West Thumb

Ranger-Led Program Description	Sun	Mon	Tues	Wed	Thurs	Fri	Sat
Experiencing Wildlife in Yellowstone (September 6–September 30) Whether you plan to hike, camp, or just enjoy amazing wildlife from the road, this workshop is for you. Learn where to look for animals and how to safely enjoy your wildlife watching experience. Meet on the back porch of the Grant Village Visitor Center. Accessible. 20 minutes.	10 ам 9/11– 9/25	10 ам 9/12– 9/26	10 ам 9/6–9/27	10 ам 9/7–9/28	10 ам 9/8–9/29	10 ам 9/9–9/30	10 ам 9/10– 9/24
West Thumb Geyser Basin Walk(September 6–September 30)Stroll along the beautiful shores of Yellowstone Lake and explore the origins of glittering geysers, belching mud pots, and emerald hot springs in West Thumb's dynamic geyser basin. Meet at the West Thumb VisitorInformation Station. Round trip distance is ½ mile.	11 ам 9/11– 9/25	11 ам 9/12– 9/26	11 ам 9/6–9/27	11 ам 9/7–9/28	11 ам 9/8–9/29	11 ам 9/9–9/30	11 ам 9/10– 9/24
Scenic Lake Overlook (September 6–September 26) Ascend through meadows, forests, and past thermal features to reach a picturesque view of Yellowstone Lake surrounded by the Absaroka Mountains. Meet at the Lake Overlook Trailhead in the West Thumb Geyser Basin parking lot. Moderate 2 miles. 2 hours.			2 рм 9/6-9/27			2 рм 9/9–9/30	2 рм 9/10– 9/24
To the Centennial and Beyond(September 6 to September 30)One hundred years and counting; join a park ranger for an exploratory lookat the history of the National Park Service and share your thoughts and visionfor the future our national parks. Meet on the back porch of the GrantVillage Visitor Center. Accessible. 15 minutes.	2 рм 9/11– 9/25	2 рм 9/12– 9/26	2 рм 9/6-9/27	2 рм 9/7–9/28	2 рм 9/8-9/29	2 рм 9/9–9/30	2 рм 9/10- 9/24
 Gazing into the Abyss (September 6–September 30) Look deep into beautiful Abyss Hot Spring and discover the secrets it holds. Meet a ranger at Abyss Hot Spring in the West Thumb Geyser Basin, ¼ mile from the start of the boardwalk. Accessible with assistance. 10 minutes. 	2 рм 3 рм 9/11– 9/25	2 рм 3 рм 9/12- 9/26	2 рм 3 рм 9/6-9/27	2 рм 3 рм 9/7–9/28	2 рм 3 рм 9/8–9/29	2 рм 3 рм 9/9–9/30	2 рм 3 рм 9/10- 9/24
Grant Village Evening Program(September 6–September 30)Each night's presentation will highlight a different aspect of Yellowstone's natural or cultural wonders. Check locally for program topics. Meet at the Grant Village Visitor Center Auditorium. Accessible. 45 minutes.	7:30 рм 9/11– 9/25	7:30 рм 9/12– 9/26	7:30 рм 9/6-9/27	7:30 рм 9/7-9/28	7:30 рм 9/8-9/29	7:30 рм 9/9–9/30	7:30 рм 9/10- 9/24

Mammoth

Ranger-Led Program Description	Sun	Mon	Tues	Wed	Thurs	Fri	Sat
Hot Springs Terraces Walk (September 6–September 30)	9 ам	9 ам	9 ам	9 ам	9 ам	9 ам	9 ам
Explore Yellowstone's powerful geologic past and present on the Mammoth Hot Springs Terraces. Learn how these dynamic travertine formations are unique among the park's thermal features. Meet at the entrance of the Upper Terrace Drive, two miles south of Mammoth. 1½ hours .	9/11– 9/25	9/12– 9/26	9/6–9/27	9/7–9/28	9/8–9/29	9/9–9/30	9/10– 9/24
Experiencing Wildlife in Yellowstone (September 6–September 30)	10 ам	10 ам	10 ам	10 ам	10 ам	10 ам	10 ам
Whether you plan to hike, camp, or just enjoy amazing wildlife from the road, this workshop is for you. Learn where to look for animals and how to safely enjoy your wildlife watching experience. Meet in front of the Albright Visitor Center. Accessible. 20 minutes .	9/11– 9/25	9/12– 9/26	9/6–9/27	9/7–9/28	9/8–9/29	9/9–9/30	9/10– 9/24
Wonders of Yellowstone (September 8–September 30)	3 pm	3 pm	3 pm	3 pm	3 pm	3 pm	3 pm
A ranger will share insights into one of Yellowstone wonders such as mountains and canyons, wildlife, history, and beauty. Meet in front of Albright Visitor Center. Accessible. 20 minutes .	9/11– 9/25	9/12– 9/26	9/6–9/27	9/7–9/28	9/8–9/29	9/9–9/30	9/10– 9/24
Calling in the Cavalry Walk (September 6–September 30)	6 pm	6 pm	6 pm	6 pm	6 pm	6 pm	6 pm
Join a ranger on this short, relaxed walk around Fort Yellowstone to learn about important historic park events and to discover the role the military played in the early days, when Yellowstone National Park was protected by the U. S. Army. Meet in front of the Albright Visitor Center . Accessible. 1 hour .	9/11– 9/25	9/12– 9/26	9/6–9/27	9/7–9/28	9/8–9/29	9/9–9/30	9/10– 9/24
Stars Above Yellowstone(September 6, 24, and 30)			9 pm			9 pm	9 pm
Explore Yellowstone's pristine night sky. Meet at the "Self-Guiding Trail" on the Mammoth-Tower Road , approximately 8.3 miles east of Mammoth Hot Springs and ~ 9.9 miles west of Tower Junction. Accessible. 2 hours .			9/6			9/30	9/24

Madison

Ranger-Led Program Description	Sun	Mon	Tues	Wed	Thurs	Fri	Sat
Madison Evening Program (September 6—September 30)	8 рм	8 рм	8 рм	8 рм	8 рм	8 рм	8 рм
Each night's presentation will highlight a different aspect of Yellowstone's natural or cultural wonders. Inquire locally on bulletin boards and at the Madison Information Station for program titles and descriptions. Meet at the	9/11– 9/25	9/12– 9/26	9/6–9/27	9/7–9/28	9/8–9/29	9/9–9/30	9/10– 9/24
Madison Amphitheater. 🛃 Accessible. 45 minutes.							

Norris

Ranger-Led Program Description	Sun	Mon	Tues	Wed	Thurs	Fri	Sat
Windows Into Yellowstone Walk (September 6–September 30)	9:30 ам	9:30 ам	9:30 ам	9:30 ам	9:30 ам	9:30 ам	9:30 ам
Experience the muddy cauldrons, acid geysers and clear pools of Norris Geyser Basin. Join a park ranger for a walk through this magical land and learn about the park's geologic past, present, and future. Meet at the Norris Geyser Basin Museum . Bring water, sunglasses and sunscreen. 1 ½ hours.	9/11– 9/25	9/12– 9/26	9/6–9/27	9/7–9/28	9/8–9/29	9/9–9/30	9/10– 9/24
Experiencing Wildlife in Yellowstone (September 6–September 30)Whether you plan to hike, camp, or just enjoy amazing wildlife from the road, this workshop is for you. Learn where to look for animals and how to safely enjoy your wildlife watching experience. Meet at the Norris Geyser Basin Museum. Accessible. 20 minutes.	10 ам 9/11– 9/25	10 ам 9/12– 9/26	10 ам 9/6–9/27	10 ам 9/7–9/28	10 ам 9/8–9/29	10 ам 9/9–9/30	10 ам 9/10- 9/24
World's Tallest (September 6–September 30)	2 рм	2 рм	2 рм	2 рм	2 рм	2 рм	2 рм
Explore the rare and fascinating world of geysers at the world's tallest active	3 рм	3 рм	3 рм	3 рм	3 рм	3 рм	3 рм
geyser. Meet at Steamboat Geyser , a 15–minute walk from the Norris Geyser Basin parking lot. In rainy weather, the talk will be held at the Norris Geyser Basin Museum. Accessible. 20 minutes .	9/11– 9/25	9/12– 9/26	9/6–9/27	9/7–9/28	9/8–9/29	9/9–9/30	9/10– 9/24
Protecting These Special Places (September 6–September 30)	4 рм	4 рм	4 рм	4 рм	4 РМ	4 рм	4 рм
A ranger will discuss the importance of wild places such as Yellowstone and other national parks for our enjoyment and well–being, and for that of future generations. Meet at Norris Geyser Basin Museum . 20 minutes .	9/11– 9/25	9/12– 9/26	9/6–9/27	9/7–9/28	9/8–9/29	9/9–9/30	9/10– 9/24

Old Faithful

Ranger-Led Program Description	Sun	Mon	Tues	Wed	Thurs	Fri	Sat
Geyser Discovery Stroll(September 6–September 30)Learn about one of the rarest geological features on earth—geysers!Accompany a ranger through the Upper Geyser Basin exploring the world of geysers. Meet at Castle Geyser, 1/2 mile west of Old Faithful (15–minute walk from the Visitor Education Center). 1½ hours.	9 ам 9/11– 9/25	9 ам 9/12– 9/26	9 ам 9/6-9/27	9 ам 9/7–9/28	9 ам 9/8–9/29	9 ам 9/9–9/30	9 ам 9/10- 9/24
Experiencing Wildlife in Yellowstone (September 6–September 30) Whether you plan to hike, camp, or just enjoy amazing wildlife from the road, this workshop is for you. Learn where to look for animals and how to safely enjoy your wildlife watching experience. Meet outside on the geyser side of the Old Faithful Visitor Education Center. Accessible. 20 minutes.	11 ам 4 рм 9/11– 9/25	11 ам 4 рм 9/12– 9/26	11 ам 4 рм 9/6–9/27	11 ам 4 рм 9/7–9/28	11 ам 4 рм 9/8–9/29	11 ам 4 рм 9/9–9/30	11 ам 4 рм 9/10- 9/24
Geysers Galore! (September 6–September 30) Take a quick peek at Yellowstone's fascinating geysers and visible geologic story. Meet on the boardwalk in front of Old Faithful near the Old Faithful Visitor Education Center. Accessible. 10 minutes.	12:15 pm 12:45 pm 1:15 pm 1:45 pm 2:15 pm 2:45 pm 3:15 pm 3:45 pm 9/11– 9/25	12:15 pm 12:45 pm 1:15 pm 1:45 pm 2:15 pm 2:45 pm 3:15 pm 3:45 pm 9/12- 9/26	12:15 рм 12:45 рм 1:15 рм 2:15 рм 2:45 рм 3:15 рм 3:45 рм 9/6-9/27	12:15 рм 12:45 рм 1:15 рм 1:45 рм 2:15 рм 2:45 рм 3:15 рм 3:45 рм 9/7–9/28	12:15 рм 12:45 рм 1:15 рм 2:15 рм 2:45 рм 3:15 рм 3:45 рм 3:45 рм	12:15 рм 12:45 рм 1:15 рм 1:45 рм 2:15 рм 2:45 рм 3:15 рм 3:45 рм 9/9–9/30	12:15 рм 12:45 рм 1:15 рм 2:15 рм 2:45 рм 2:45 рм 3:15 рм 3:45 рм 9/10- 9/24
Black Sand Walk(September 6–September 30)Discover a lesser-known gem. Learn about volcanic geology and the unique history of Black Sand Basin on this ½–mile walk. Meet at Black Sand Basin parking lot, one mile north of Old Faithful. 1 hour.	2:30 рм 9/11– 9/25	2:30 рм 9/12– 9/26	2:30 рм 9/6-9/27	2:30 рм 9/7–9/28	2:30 рм 9/8-9/29	2:30 рм 9/9–9/30	2:30 рм 9/10- 9/24
Old Faithful Evening Program(September6–September 30)Each night's presentation will highlight a different aspect of Yellowstone's natural or cultural wonders. Meet at the theater of the Old Faithful VisitorEducation Center. Check locally for program titles and descriptions.S Accessible. 45 minutes.	7 рм 9/11– 9/25	7 рм 9/12– 9/26	7 рм 9/6–9/27	7 рм 9/7–9/28	7 рм 9/8–9/29	7 рм 9/9–9/30	7 рм 9/10– 9/24

West Yellowstone

Ranger-Led Program Description	Sun	Mon	Tues	Wed	Thurs	Fri	Sat
Experiencing Wildlife in Yellowstone (September 1–September 30)	9 ам	9 ам	9 ам	9 ам	9 ам	9 ам	9 ам
Whether you plan to hike, camp, or just enjoy amazing wildlife from the road, this workshop is for you. Learn where to look for animals	9/11–9/25	9/12–9/26	9/6–9/27	9/7–9/28	9/8–9/29	9/9–9/30	9/10-9/24
and how to safely enjoy your wildlife watching experience. Meet at the West Yellowstone Visitor Information Center (corner of							
Yellowstone Avenue and Canyon Street). & Accessible. 20 minutes.							
Afternoon Talk in West(September 6–September 30)Each afternoon, a ranger will present a talk on a captivating aspectof Yellowstone's natural or cultural history in West Yellowstone,Montana. The Yellowstone Historic Center Museum is located atthe corner of Yellowstone Avenue and Canyon Street. The Grizzly andWolf Discovery Center is located at 201 South Canyon Street. Talksare free and open to the public. There is a fee if you choose to visit therest of the Yellowstone Historic Center or the Grizzly and Wolf DiscoveryCenter.Accessible. 30 minutes.	Yellow- stone Historic Center Museum 2 PM 9/11–9/25	Yellow- stone Historic Center Museum 2 PM 9/12–9/26	Grizzly and Wolf Discovery Center 2 PM 9/6–9/27	Yellow- stone Historic Center Museum 2 PM 9/7–9/28	Grizzly and Wolf Discovery Center 2 PM 9/8–9/29	Yellow- stone Historic Center Museum 2 PM 9/9–9/30	Grizzly and Wolf Discovery Center 2 PM 9/10–9/24



Albright Visitor Center Located at Mammoth Hot Springs and open year round. 5/28–9/30 8 AM–7 PM 10/1– winter 9 AM–5 PM Call 307-344-2263

Canyon Visitor Education Center

Explore Yellowstone's supervolcano and geology. 9/6–9/30 8 AM–6 PM 10/1–10/10 9 AM–5 PM 10/12–11/6 9 AM–5 PM (Restrooms, lobby, and information desk only) Call 307-344-2550

Fishing Bridge Museum and Visitor Center

Exhibits about the park's birds and other wildlife, and Yellowstone Lake's geology. 5/27–9/30 8 AM–7 PM 10/1–10/10 9 AM–5 PM Call 307-344-2450

Grant Visitor Center

Exhibits describe the park's historic fires of 1988. 5/27–9/30 8 AM–7 PM 10/1–10/10 9 AM–5 PM Call 307-344-2650

Madison Information Station

5/27–9/30 9 AM–6 PM 10/1–10/10 9 AM–5 PM Bookstore 9 AM–5 PM Call 307-344-2821

Museum of the National Park Ranger

Located one mile north of Norris, the museum presents the history of the park ranger profession. Retired rangers volunteer to staff the center. 5/28-9/25 9 AM-5 PM Call 307-344-7353

Norris Geyser Basin Museum and Information Station

Exhibits about the hydrothermal features of Yellowstone. 5/21–9/30 9 AM–6 PM 10/1–10/10 9 AM–5 PM Bookstore 10 am–6 pm Call 307-344-2812

West Yellowstone

5/27-9/30

10/1-10/10

Old Faithful Visitor

Dynamic exhibits about

hydrothermal features. Call

ahead for Geyser eruption

Call 307-344-2751

Information Station

adjacent geyser basin on the

shore of Yellowstone Lake.

Information about the

Call 307-344-2650

8 AM-8 PM

9 AM-5 PM

9 AM-5 PM

9 am-5 pm

Education Center

predictions.

5/28-9/30

10/1 - 11/6

West Thumb

Visitor Information Center West Yellowstone Chamber of Commerce 8 AM-8 PM 5/22-9/5 9/6-9/30 8 AM-6 PM 10/1-11/1 8 AM-5 PM NPS Desk 5/28-9/5 8 AM-8 PM 9/6-11/6 8 AM-4 PM Call 307-344-2876

Programs for young people

Junior Ranger Program


If you are age 4 or older, you can become a Yellowstone Junior Ranger. Stop by any visitor center to purchase a new Junior Ranger activity booklet for \$3. Hike on a park trail, complete the age-appropriate activity pages, and attend a ranger-led activity, to earn your official Yellowstone Junior Ranger



patch. Both children and adults benefit by learning more about the natural wonders of the park and sharing the fun of becoming a Junior Ranger.

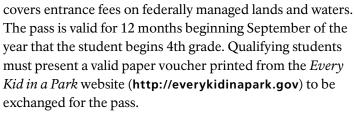
Young Scientist Program

Become a Young Scientist at the Canyon (ages 10+) or Old Faithful (ages 5+) visitor education centers. Purchase a self-guiding booklet for \$5. If you investigate the Old Faithful area, check out a Young Scientist Toolkit for the gear you need. Once you finish, you will be awarded a Young Scientist patch or key chain.



Every Kid in a Park 4th Grade Pass

The *Every Kid in a Park* program invites 4th graders and their families to visit and enjoy America's unparalleled outdoors. The *Every Kid in a Park 4th Grade Pass* is free for U.S. 4th grade students and



Road, service, and program schedules may change. Check locally and at www.nps.gov/YELL for current information.



EDUCATIONAL PARTNER SINCE 1933



The Yellowstone Association, in partnership with the National Park Service, connects people to Yellowstone National Park and our natural world through education.

JOIN US to support the park and receive a quarterly magazine, as well as discounts on educational products and programs. Annual membership begins at \$35.00.

EXPERIENCE Yellowstone your way with the Yellowstone Association Institute. We offer a variety of fun and affordable learning adventures that help foster lifelong connections to Yellowstone and the natural world.

VISIT any of our 10 Park Store locations:

Mammoth Hot Springs, Canyon, Fishing Bridge, Grant Village, West Thumb, Old Faithful, Madison, Norris, Bozeman Yellowstone International Airport, Gardiner (YA Headquarters)



Yellowstone Association YellowstoneAssociation.org • 406.848.2400

SETTING the STANDARD for AMERICA'S NATIONAL PARKS

DELAWARE NORTH OPERATES TWELVE GENERAL STORES IN YELLOWSTONE NATIONAL PARK. EACH STORE IS UNIQUE IN ARCHITECTURE, AND LOCATED IN A SCENIC SETTING THAT IS ALWAYS CONVENIENT. OFFERINGS INCLUDE FOOD AND BEVERAGE SERVICES, GROCERY, SOUVENIRS, APPAREL, OUTDOOR GEAR AND SUPPLIES. VISITORS WILL FIND OUR STAFF TO BE HELPFUL IN ASSISTING WITH MERCHANDISE, SCENIC STOPS OR WILDLIFE SIGHTINGS.

Food and beverage services offer a variety of selections to satisfy any wilderness hunger. Relax to a cup of coffee, scoop of ice cream, or trail ready snacks while taking in the wonders of Yellowstone.

Discover volumes of books and explore the wide spectrum of collectibles and novelties in our souvenir areas. Our apparel departments provide a variety of items relating to the different areas of the Park. We offer supplies for a cookout, a night of camping, and a day of fishing, hiking, boating, and wildlife watching.

Visit Old Faithful, Fishing Bridge and Canyon Stores to experience our Pathways to Yellowstone program and meet talented local artists and authors.

Our award winning Environmental Management System, GreenPath, has a goal to provide stewardship and hospitality services to our guests while simultaneously preserving the natural wonders where we operate.





Authorized Concessioner

www.VisitYellowstonePark.com



Yellowstone is a truly *inspiring* place.

The lucky few who work here can tell you stories of *adventure*, *life-changing experiences*, *professional evolution*, and *lifelong friendships*.

As you discover the magic of this place, we invite you to discover its best feature: our team members.





Join our team YellowstoneJobs.com

Partners in Sustainability

The National Park Service mission

The National Park Service preserves unimpaired the natural and cultural resources and values of the national park system for the enjoyment, education, and inspiration of this and future generations.

Our commitment to environmental stewardship extends to sustainable operations and facilities. Yellowstone National Park, park concessioners, and partners work together to reduce the park's ecological footprint from our operations and the services we provide, preserving natural resources through sustainable practices and extending the benefits of resource conservation and outdoor recreation throughout this country and the world.

During your time in Yellowstone and beyond, we encourage you to do your part by practicing the following:



Minimize waste and properly dispose of all waste items. Recycling bins are located throughout the park for plastic, glass, metal, paper, cardboard, propane canisters, bear spray, batteries, and more.



We encourage you to stay hydrated during your visit. We also ask visitors to please use a reusable water bottle and fill it up for free at our many water filling locations. All Yellowstone tap water is clean and ready to drink. Water in cans or boxes is sold in some stores as an alternative to single-use plastic containers.



In an effort to reduce harmful emissions from idling, turn your vehicle off while you are parked or stopped for more than 30 seconds. Emissions can also be reduced by carpooling and utilizing transportation services to tour the park.



Reduce energy use by turning off lights, heat, and electrical devices when you leave your rooms.



Help reduce water consumption by being aware of your water use. Turn water off while brushing your teeth, shorten showers, and participate in towel and linen reuse programs if you are staying in park lodging.

This sustainability message is brought to you by the Yellowstone Environmental Coordinating Committee (YECC), a team of National Park Service employees, park concessioners, and non-profit partners combining efforts to realize sustainability achievements in Yellowstone National Park. The YECC is comprised of representatives from Delaware North Companies, Medcor Inc., National Park Service, Xanterra Parks & Resorts, Yellowstone Association, Yellowstone Park Foundation, and Yellowstone Park Service Stations.



Eastern Idaho Regional Medical Center Air and ground ambulance, emergency medical direction, training, and trauma/ specialty care from one of the top Trauma Centers in the U.S. www.eirmc.com

For more information visit www.medcor.com/Yellowstone.

Medcor is an authorized concessioner of the National Park Service © 2016-2010 Medcor, Inc. All rights reserverd.

/ammoth Clinic (307) 344-7965

Open Year Round Mon - Fri June 1 - Sept 30 also open Sat & Sun Lake Clinic (307) 242-7241 Open May 13 - Sept 24; 7 days a week Old Faithful (307) 545-7325 Open May 13 - Oct 2; 7 days a week

Call for hours of operation. Appointment not required; walk-in patients are welcon

YELLOWSTONE DEPENDS ON THE FAITHFUL.



You already know that Yellowstone is abundant with wildlife...rich in history and natural treasures...a paradise for hikers and anglers. But did you know that, behind the scenes, the Yellowstone Park Foundation is helping to keep it this way? Learn how you can participate in the stewardship of Yellowstone today.

WWW.YPF.ORG/FAITHFUL



Annual and lifetime passes



Yellowstone and Grand Teton national parks charge separate entrance fees. People visiting both parks can save money by purchasing a two-park pass or an Interagency Annual Pass.

Annual Passes (Photo ID required)	
Yellowstone National Park	\$60
Interagency (multiple federal fee areas)	\$80
Active Duty Military	Free [§]
Every Kid in a Park 4th Grade	Free [†]
Lifetime Passes (US Citizens / Permanent Residents)	
Interagency Senior (age 62 +)	\$10 [‡]
Interagency Access (Permanently disabled)	Free [‡]

[§] Annual pass for active duty U.S. military and dependents with proper identification: CAC or DD Form 1173 only.

[†]Printed paper voucher from *Every Kid in a Park* website (http://everykidinapark.gov) must be presented to redeem annual pass. Student must be present in vehicle at time of use.

[‡]Golden Age Passports and Golden Access Passports are still accepted, or can be exchanged for newer passes.

Your Fee Dollars at Work

This guide is printed using your fee dollars

Thank you for your support.

EXPERIENCE YOUR AMERICA™

Follow @YellowstoneNPS



Interagency Annual Pass



America the Beautiful: *National Parks and Federal Recreational Lands Pass*

The Interagency Annual Pass is valid at federal recreation sites, including national parks and wildlife refuges, where entrance fees are

Free NPS Yellowstone Apps



NPS Yellowstone National Park Discover the stories behind

scenery as you explore Yellowstone. Learn about historic places and natural features. Find visitor centers, places to stay and eat, and shopping and services throughout the park.

Features

- Interactive map is easy to use. Use "Locate me" to always know where you are.
- Discover rich natural and cultural resources with self-guided walking **tours**.
- Get information about **special events** and programs, including links to geyser predictions and road construction.
- Share a digital **postcard** with friends and family.
- Accessibility information for facilities and some trails in the park, audio-described sites, and alternative text for images.

Download the app media before you arrive. Cell service and Wi-Fi are limited in Yellowstone. charged. You can purchase it at Yellowstone's entrance stations, at Yellowstone Association stores, or visit http://store.usgs.gov/pass

The pass is not good for camping or for some other fees such as concessionaire parking fees at Mount Rushmore, or cave tours at various parks. Inquire locally.

Already paid?



Apply the cost of your Yellowstone entrance fee to the purchase of this pass at Yellowstone Association stores located in visitor centers, at the Bozeman Yellowstone International Airport, and Gardiner.



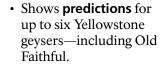
NPS Yellowstone Geysers

Discover the natural wonder of the most famous geyser of all,

Old Faithful, and other geysers with this free app that you can use during your visit to the park and at home. App access in the park is limited by cellular network availability.

Features





- Learn how geysers work and why some are predictable.
- **View** eruptions via live streaming webcam, where available.
- **Browse** galleries of past eruptions.



App Store

gistered in the U.S. and other countries. App pre© is a service mark of Apple Inc.

Plan ahead for winter exploration

Visitors interested in guiding a small, 1–3 day, private (not commercial) snowmobile trip through Yellowstone this winter can apply for permits at **www.recreation.gov** September 1–30, 2016. Applicants must be 18 years or older with a valid driver's license.

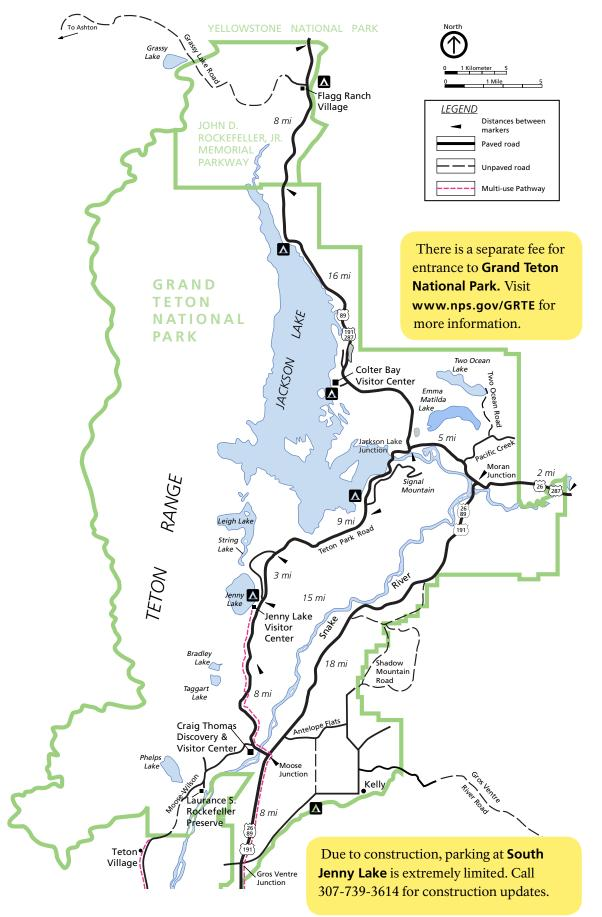
Permit holders are considered non-commercial guides and may lead groups of up to five snowmobiles. All snowmobile operators must be licensed drivers at least 16 years old and all group members, including the permit holder, must complete the free, online Yellowstone Snowmobile Education Certification course.

Beginning in early November, unclaimed or canceled permits can be obtained with a



first-come, first-served reservation through **www.recreation.gov**.

Visit the official park website for more information. http://go.usa.gov/3GHVP.



Campgrounds

Park campgrounds are run by park concessionaires and are **first come, first served**. Operating seasons and prices vary. Ask at park entrance stations or visitor centers for current status updates.

Jenny Lake is open to tents only. Other campgrounds accommodate tents, trailers, and recreational vehicles. The maximum stay is seven days at Jenny Lake, 14 days at other campgrounds, 30 days total per year.

There is a 30-foot restriction in effect at Signal Mountain and Lizard Creek. All of the park's campgrounds have modern comfort stations. There are RV sites with full hookups at Colter Bay RV park and at Headwaters Campground and RV park. Hookups are also available at Gros Ventre, Colter Bay, and Signal Mountain campgrounds.

- Colter Bay, 335 sites, usually fills by evening
- Gros Ventre, 300 sites, rarely fills
- Headwaters, 175 sites, usually fills by evening
- Jenny Lake, 49 sites, usually fills by 9 AM
- Lizard Creek, 60 sites, usually fills by evening
- **Signal Mountain**, 81 sites, usually fills by noon.

More next door



Teton Range from Schwabachers Landing.

Grand Teton National Park offers spectacular scenery, campgrounds, exhibits, and an abundance of outdoor activities. Hiking, sightseeing, boating, floating the Snake River, horseback riding, and fishing are all available depending on seasonal conditions.

Backcountry camping requires a permit from the Craig Thomas or Colter Bay visitor centers, or the Jenny Lake Ranger Station. Walk-in permits are \$25, permits with a reservation are \$35. Reservations can be made on-line from early January through May 15.

Boating requires a Grand Teton boating permit, sold at most visitor centers and a Wyoming Aquatic Invasive Species inspection and sticker. A Wyoming fishing license is required to fish in the park.

Grand Teton Guide, the park newspaper, is available at entrance stations and visitor centers, or on the park website at www.nps.gov/grte

Visitor centers

Colter Bay Visitor Center (*May 7 to October 10*) Information, exhibits, audiovisual programs, permits, and publication sales. 307-739-3594.

Craig Thomas Discovery & Visitor Center (*closes October 31*) Information, audiovisual programs, exhibits, permits, publication sales. 307-739-3399.

Flagg Ranch Information Station (*June 6 to September 4*) 307-543-2372.

Jenny Lake Ranger Station (*June 4 to September 4*) Climbing information and permits. 307-739-3343.

Jenny Lake Visitor Center (*May 27 to September 25*) Information, publications sales, 307-739-3392.

Laurance S. Rockefeller Preserve Center (*June 4 to September 25*) Sensory exhibits and orientation to an eightmile trail network. 307-739-3654.

Lodging

Colter Bay Cabins 800-628-9988

Colter Bay RV Park 800-628-9988

Dornan's Spur Ranch Cabins 307-733-2522 Headwaters Lodge & Cabins at Flagg Ranch 307-543-2861, 800-443-2311

Jackson Lake Lodge 800-628-9988

Jenny Lake Lodge 307-733-4647; 800-628-9988 Signal Mountain Lodge 800-672-6012

